photomultiplier HV base HV78K20AN series data sheet

1 description

The HV78K20AN is a compact photomultiplier HV Base operating from a low voltage supply (+5 to +15 V). It incorporates a negative HV supply and an active MOSFET voltage divider. The HV Base is intended for use with 10 stage, 78 mm and 90 mm capped photomultipliers requiring up to -2000 volts and ac or dc coupling.

The unit is housed in a screened cylindrical metal enclosure the diameter of which is compatible with the photomultiplier overcap. Threaded mounting bushes are provided. The signal is accessible via a 0.5 m length of shielded RG174U cable and is ac coupled.

The photomultiplier operating voltage is set by using any one of three programming options as shown in section 8. The anode is at ground potential in the HV78K20AN but for applications requiring grounded cathode operation, a positive polarity version HV78K20AP is available.

2 applications

The HV78K20AN is designed for use in the following operating modes:

- current measurement (analogue)
- pulsed light
- photon counting

3 features

- compact
- no high voltage cables
- low noise
- linearity limited only by photomultiplier performance
- · low power consumption

4 specifications

| supply voltage control voltage output high voltage | V V V | +5 +0.1 -100 | | +15 +2.0 -2000 |
|---|-----------------|--------------------|----------|----------------------|
| output (anode) current supply current at +5 V; for anode current = 0 µA | μA mA | | 70 | 200* |
| for anode current = 100 μA supply current at +12 V: | mA | | 150 | |
| for anode current = 0 μA for anode current = 100 μA line regulation | mA mA %/V | | 40 60 | 0.01 |
| anode load regulation: for anode current 0 - 100 µA temperature coefficient | % %/°C | | | 0.01 0.02 |
| switch-on time (10 - 90%) switch-off time (90 - 10%) | %/ C S S | | 0.2 | 0.02 |
| anode ripple: for anode load = 10 k Ω 22 pF weight | mV(p-p) | | 1 100 | |

^{*}Subject to photomultiplier limit

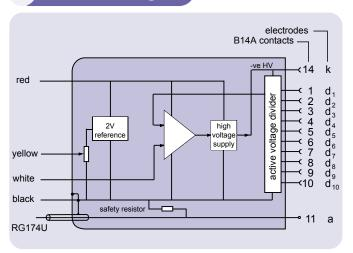




5 ratings

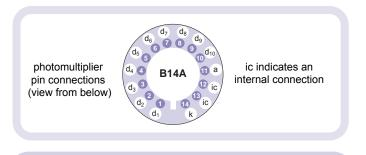
| supply voltage control voltage | V V | 4.5 0 | 18 3 |
|---|--------|----------|---------|
| temperature (operating): at 93% RH, non-condensing | °C | -40 | 60 |

6 schematic diagram



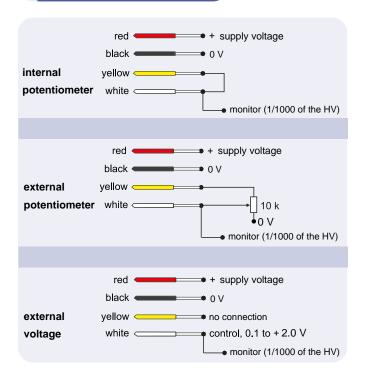
voltage distribution

The photomultiplier pin configuration for this HV base is given below. The voltage distribution for an applied HV of V volts is shown in the table. A 10 $M\Omega$ safety resistor is connected between anode and ground to maintain the output at 0 V.





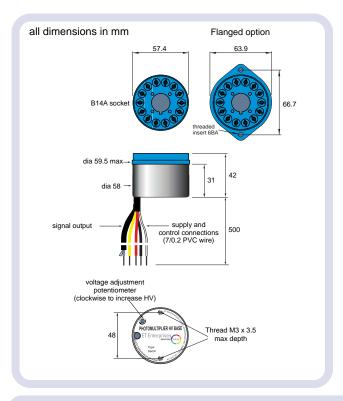
B programming options



9 photomultiplier options and dimensions

The HV78K20AN series HV base can be used with the following photomultipliers:

9265KB, 9302KB, 9305KB and 9306KB



10 linearity

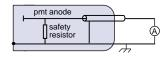
Linearity performance is dependent on the particular photomultiplier being used with the HV Base. It is measured as the % deviation in either peak pulse current, or average current, depending on the mode of operation.

Please refer to the corresponding photomultiplier data sheet for further information.

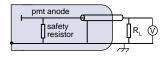
11 output configurations

The pmt anode in the HV78K20AN HV Base is internally grounded via a 10 $M\Omega$ safety resistor. Depending on the mode of operation, the output circuitry should be configured externally as shown in the example configurations below. For dc and scintillation applications R_L is typically 100 $k\Omega$, but for fast pulse applications R_L would normally be 50 Ω . In the latter case an internal 50 Ω matching resistor can be fitted (to special order).

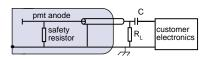
a) dc current output



b) dc voltage output



c) ac coupled output



C = external coupling capacitor R_I = external load resistor

12 ordering information

| item | ordering code |
|----------------|---------------|
| without flange | HV78K20AN |
| with flange | HV78K20ANF |

13 warning

High voltages generated by these products present an electrical shock hazard and appropriate precautions must be taken.

Installation must be by qualified personnel.

All units are despatched with the internal potentiometer set to zero.

Do not operate outside the quoted ratings of the HV78K20AN or those of the photomultiplier. This may result in loss of performance, permanent damage, or both.

ET Enterprises Limited

45 Riverside Way Uxbridge UB8 2YF United Kingdom

United Kingdom
tel: +44 (0) 1895 200880
fax: +44 (0) 1895 270873
e-mail: sales@et-enterprises.com
web site: www.et-enterprises.com

ADIT Electron Tubes

300 Crane Street Sweetwater TX 79556 USA tel: (325) 235 1418 toll free: (800) 399 4557 fax: (325) 235 2872 e-mail: sales@electrontubes.com

web site: www.electrontubes.com

an ISO 9001 and ISO 14001 registered company

The company reserves the right to modify these designs and specifications without notice. Developmental devices are intended for evaluation and no obligation is assumed for future manufacture. While every effort is made to ensure accuracy of published information the company cannot be held responsible for errors or consequences arising therefrom.

